



MyDHL+ REFERENCE GUIDE: Shipment Creation

Updated: March 2023

Electronics Shipping Solutions Malaysia

Contents

LOGIN	N TO MYDHL+	1
1.0	CREATING A SHIPMENT	1
1.1	ADDRESS DETAILS	2
1.2	SHIPMENT DETAILS	3
2	.2.1 SHIPMENT DETAILS - DOCUMENTS	3
2	.2.2 SHIPMENT DETAILS – PACKAGES	4
1.3		
1.4		
1.5		
1.6		
1.7	OPTIONAL SERVICES	15
1.8	DIGITAL CUSTOMS INVOICE	16
1.9	SCHEDULING A PICKUP	17
1.1	0 RETURN LABEL	19
1.1	1 SHIPMENT COST SUMMARY	19
2.0	WAYBILL PRINTING	20
2.1		
2.2	SEND PAPERWORK (IMPORT SHIPMENTS)	23

LOGIN TO MYDHL+

- Enter the website at https://mydhl.express.dhl/my/en/home.html
- Click Login on the top right
- Enter your registered email address and password
- Click Login to enter

HELPFUL TIP

If your login is locked or you've forgotten your password, click on "Forgot/Reset Password" and check your email for the link.

Due to security policy, your login password will expire every 6 months and you're required to update the password.

DHL DHL Express	Help an	nd Support Find a location Q	English 🛄 🗸
Home Ship Track			Register Login
▲ Fraudulent SMS/Text Notifications View More Co Welcome to DHL Express Over 50 years of international shipping expertise	vid-19 Update - Service alerts and Emergency Situation Surcharge Get Started Now Create a New Shipment Get a Rate and Th	Email Address Password Forgot/Reset Password	2 × ~ ~ 3
Get Quote Delivery Servi	ces Find a location	A Logi Not Registered? Register	

1.0 CREATING A SHIPMENT

Click on 'Ship' then click on 'Create a Shipment' to begin

DHL DHL Express		Help and Support Find a location Q, English 🛄
1 Home Ship Track Manage Shipmer	its 0	View/Pay Bill My Shipment Settings 上 My Profile
▲ Fraud GET STARTED NOW Create a Shipment (2)	EXPLORE ger Delivery Services	ncy Situation Surcharge. View More
Welcor Create Shipment from Past Create Shipment from Favorite Get a Rate and Time Quote Schedule a Pickup Upload a Shipment File	Optional Services Customs Services Surcharges kur Solutions	Get Quote My Shipments Past 90 days of activity > View All Shipments
Country/Territory Country/Territory To St	۹۲ eet address, city, postal code, country	UR, K. LUMPUR 50 [°] ¹ Switch ¹ Switc
Shipments Requiring Action Shipments not yet submitted to DHL. My Shipments		Important Info and Service Alerts Uddate to Customs Clearance in Malaysia
No shipments requiring your action		My Pickups

1.1 ADDRESS DETAILS

- 1. Fill in the mandatory columns marked with asterisk (*) symbol.
 - The 'From' section with your details
 - The **'To'** section with the receiver's details.
- 2. Once complete click 'Next'

DHL Express	Help and Support Find a location Q English
Home Ship Track Manage Shipments 0	View/Pay Bill My Shipment Settings 👤 My Profile
	Click 'Switch' to start creating an import or return shipment Stare for Later
From	то
Shipper Name	Address Book
Business Contact	Business Contact
Company 💿 Shipper Company Name	Company •
Country/Territory Malaysia	Country/Territory
Address Shipper Address Line One	Address
Address 2	Address 2
Shipper Address Line Two Address 3	Address 3
Postal Code City State 50088 KUALA LUMPUR K. LUMPUR	Postal Code City State 5
Email Address shipper@company.com.my	Email Address
Phone Type Code Phone Extension	Phone Type Code Phone Extension
C Add Another	Add Another
VAT/Tax ID	VAT/Tax ID
Residential Address	Residential Address
Clear Address	Notes about this contact
	Clear Address

C HELPFUL TIP

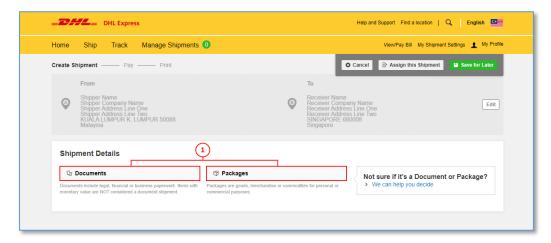
The **'Business Contact'** tick box under the **'Name'** field requires the shipper to indicate if the shipper and/or receiver is a business entity.

You may save the receiver address by clicking on **'Save as New Contact'** and select from the **'Address Book'** for next shipment.

If you have a DHL **import account**, you can create imports from around the world by simply clicking **"Switch"**.

1.2 SHIPMENT DETAILS

Select either 'Documents' or 'Packages' according to your shipment type.



C HELPFUL TIP

Determine if your items should be declared as a document or a package by clicking on the helpful links on the side of the selections.

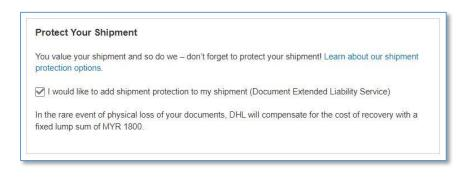
2.2.1 SHIPMENT DETAILS - DOCUMENTS

Select the document type from the dropdown list available.

lome Ship Track Manage Shipments	. 4	View/Pay Bill My Shipment Settings 👤 My Profi
Prom Pay — Print From ESS MY DHL EXPRESS (M) SDN BHD ADDRESS LINE ONE ADDRESS LINE TWO	To Person Name Company Name Address Line One Address Line Two	Cancel Assign this Shipment Save for Later
KUALA LUMPUR K. LUMPUR 50672 Malaysia	SINGAPORE 6800 Singapore	08
 Documents Documents include legal, financial or business paperwork. Items with monetary value are NOT considered a document shipment. Describe the documents in your shipment Select a description () 	Packages Packages are goods, merchandise or commodities for personal or commercial purposes.	 Is it a document? Some items you might think are documents are not – check before completing your shipment. Help me determine if my item is a document
Such as legal, financial or business paperwork, etc. Diplomatic mail Diplomatic Material Documents - general business		Prohibited Items Some items that are prohibited when shipping to Singapore. View Prohibited Items
Educational material - printed Examination papers Identity document		
Invoices - not blank Letter, correspondence	t to protect your shipment! Learn about our shipment pment (Document Extended Liability Service)	
		Next

You may also opt to protect your document by selecting the 'Extended Liability' insurance service.

- Selection of this is recommended if you are sending valuable documents such as passports, visa applications or regulatory certificates.
- In the event of full or partial loss to a document shipment, a fixed compensation will be paid.
- Charges: MYR 20.00 per shipment



2.2.2 SHIPMENT DETAILS – PACKAGES

For package shipment, please indicate the purpose of your shipment.

• For Repair and Return shipments, please indicate the serial number of the item for K2 declaration.

Documents	Packages	Prohibited Items
ocuments include legal, financial or business paperwork. Items with onetary value are NOT considered a document shipment.	Packages are goods, merchandise or commodities for personal or commercial purposes.	Some items that are prohibited when shipping to Brunei. View Prohibited Items
/hat is the purpose of your shipment? ③ Select One * Gift Commercial		Need to add other details or create and save invoice templates?
		Use our enhanced Customs Invoice
Personal, Not for Resale Sample		Ose our childheed Odstoms involce

A. Describe Items

Next, you will be prompted to provide information about the items you are shipping. By entering the **list of items in your shipment**, this will help customs authorities in classifying your shipment accurately and speed up the clearing of your shipment.

Enter your item details as accurately as possible or you may use the 'Create Description' button to help.

Shipment Details What are you shipping?		
Documents Documents include legal, financial or business paperwork. Items with monetary value are NOT considered a document shipment.	Packages Packages are goods, merchandise or commodifies for personal or commercial purposes.	Prohibited Items Some items that are prohibited when shipping to Australia. View Prohibited Items
What is the purpose of your shipment? () Commercial		Need to add other details or create and save invoice templates? Use our enhanced Customs Invoice
Tell Us What You're Shipping Select how you would like to provide your item details		
🛨 Describe Items 🛛 🗸 🗸	Upload Item Details	
I want DHL to estimate duties and taxes based on ite Actions I. Unique Item Description	ems in my shipment 0	
What is the item?	Quick Guide for Describir	ig Items
Create Description 👂 OR Enter your item	description (170 Character Maximum)	
Quantity Units (How the item is packaged) 1 ✓ Select One ▼	Value (Per Item) Weight (Per Item) * <u>MYR</u> kg	
Where was the item made? •	Commodity Code 0	
Add line item reference		
Add from Product/Item List		🔓 Сору
•	Total Units 1 Total Weight:	KG Total Value: MYR Add Another Item

C HELPFUL TIP

- Declare the quantity for each individual items in your shipment and select the units on how it was packed.
- The value per item can be entered up to 5 decimal places (e.g.: 0.00001 MYR)
- To declare in other currencies, click on "MYR" to display the list of currencies available.
- Weight (per item) is up to 5 decimals places (e.g.: 0.00001 kg) excluding any packaging materials
- 'Where was the item made' section refers to the country where the item was originally made, grown, or produced. If unsure, please follow the origin country of export.
- Please input the import HS code if available this field is <u>optional</u>.

You may indicate additional charges involved in handling your shipment such as handling fee, packaging, insurance, etc. if applicable.

Click on Add Charges and a drop-down will be displayed for you to indicate the type of fees involved. It is important to declare all additional fees that make up the total value of your shipment as it determines how quickly your goods can move through the customs process. This section is **optional**.

value for all goods/items only (excluding other charges)	80.00	MYR		Total Invoice Value
ect Type 🔹		MYR	8	(for customs purposes)
Charge/Fee/Cost				80.00 MYR
er Charge/Fee/Cost				
el Surcharge verse Charge ndling Charge/Fee/Cost				

Optional: Preset commodity types are available and will appear as a drop-down when you enter a brief description of your product. Choose whichever is most similar to your item and a commodity code will be assigned to it.

DHL Express	G	Help and Support Find a location Q English
Home Ship Track Manage Shipment	Commodity Code Search	View/Pay Bill My Shipment Settings 1 My Profile
	Description	cel 🖻 Assign this Shipment 📑 Save for Later
Describe each unique item in your shipmen Avoid shipment delays! Accuracy matters to customs	Cotton Socks	cel 😰 Assign this Shipment 🕒 Save for Later
I want DHL to estimate duties and taxes based on	Socks - Cotton	
Actions *	Cotton Stockings And Socks	
	Cotton socks with Web	
1 Unique Item Description	Kids Socks Of Cotton	
	Socks made of Cotton	
What is the item?	branded cotton tube socks	
Create Description DOR Cotton Socks	cotton socks for cats	
	cotton socks for dogs	
Quantity Units (How the item is packaged)	cotton socks for pets (Per Item)	
1 Pieces	GG pattern cotton blend socks kg	
Where was the item made?	Commodity Code 0	
Malaysia	Q	
Add line item reference		
Add from Product/Item List		Save to My Product/Item List 🖆 Copy
	Total Units 1 Total Weight: 0.05	KG Total Value: 80.00 MYR Add Another Item

Optional: Please provide pre-calculated duties and taxes on the commercial invoice (if the receiver pays them as part of the price of goods being shipped)

☑ I want to include pre-calculated duties and taxes for this shipment	0	
Pre-Calculated Import Duties and Taxes for Shipment		
Import Customs Duties	* MYR	Total Invoice (with import customs duties and taxes)
Import Taxes (VAT/GST)	MYR	MYR

Optional: You may include your shipment reference in the field below. Click on the sign to add additional reference if applicable. You may add up to 50 references in a single shipment. Please note that only the first reference will be printed on the waybill.

Reference (appears on shipping label/waybill)	
ditional References (do not appear on shipment documents) 🚯	

You may also opt to protect your shipment by selecting the insurance service.

- We recommend this comprehensive protection for your valuable or personal shipments, giving you peace of mind in the unlikely event of physical damage or loss.
- Please enter the value of the shipment you want to insure. For 100% protection, please input the amount to be the same as your total declared value.
- Charges: MYR 50.00 or 1% of the insured value if higher

Protect Your Shipment
You value your shipment and so do we – don't forget to protect your shipment! Learn about our shipment protection options.
✓ I would like to insure my shipment
What is the value you want to insure? 00.00 * MYR
Additional charges may apply

Click <u>HERE</u> for more information on shipment protection options.

B. Upload a File - Multiple Line-Item Details

If you have multiple line-items, you may use the upload feature to provide the details. **Sample template** of the upload file is available on the right. Acceptable formats are TXT, CSV and XML only.

To ensure a successful upload – follow the guidelines to create and set up your file properly. You can save time by using one of our sample files. Just download the preferred file, edit it with your item details, save and upload it.

Documents Packages	Prohibited Items Some items that are prohibited when shipping to
ocuments include legal, financial or business paperwork. Items with Packages are goods, merchandise or commodities for personal or ionetary value are NOT considered a document shipment. commercial purposes.	Australia. View Prohibited Items
Vhat is the purpose of your shipment? 0	Need to add other details or create and save
Commercial •	invoice templates? Use our enhanced Customs Invoice
ell Us What You're Shipping select how you would like to provide your item details	
Describe Items Upload Item Details	First time uploading a file? Uploading item details using a file is the fastest way to provide information for many unique
his option is ideal if you have multiple items and have the item details in a supported file format.	goods in your shipment.
Item details only	TXT Sample File
 Supported file formats are: CSV, TXT, XML 	CSV Sample File XML Sample File
No PDFs, image files or other file types Before uploading, ensure your file follows our File Guidelines	
Defore uploading, ensure your me follows our rile Guidelines	Upload Tips and File Guidelines
csv ·	
ield Delimiter Text Delimiter Character Set: ,	
Ipload File	
Browse for File or Drop Here	
File Type Allowed: CSV, TXT, XML	

After file has been uploaded, you can view the list of items that was uploaded by clicking on View Items. If you have items that are not in the list, you may click on Add Another Item to add additional items.

• The item list in the uploaded file cannot be amended, you will need to correct the source file and reupload with the correct data.

For more details, please refer to "MyDHL+ Reference Guide – Invoice Line-Items Upload".

1.3 CUSTOMS INVOICE DETAILS

You will have an option either to: -

1. Create Invoice

- If you do not have your own invoice this will be created using DHL invoice template
- Invoice number field is mandatory for export from Malaysia, please enter an invoice number of any format (e.g.: *INV_DDMMYY*)

2. Use My Own Invoice

• Please indicate your invoice number for this shipment

Customs Invoice Details You can provide additional information to appear on your f invoice. You can also provide any additional customs relat		ns
Create Invoice 🗸	Use My Own Invoice	
Invoice Details		
Invoice Number You can provide a number that is helpful for you and cu My Invoice Number	stoms to refer to.	
Are there other parties involved in the shipment? Yes No		
		Next

A IMPORTANT

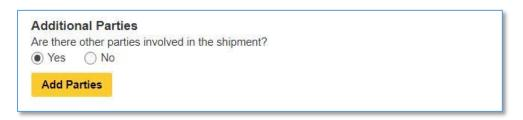
Don't show me this again

For customs clearance in Malaysia, please note:

Commercial customs invoices must contain an invoice number on the invoice.

• The Royal Malaysian Customs Department no longer allows Pro Forma customs invoices. Any shipment (export or import) that has a Pro Forma invoice attached will experience delays in the clearance and delivery.

If there are **any additional parties** involved in this shipment, you may declare their information by clicking on 'Add Parties'.



A light box will open for you to fill out information about the additional parties involved. You may import the existing contact details directly from your address book or input their details manually. Multiple parties can be added to a single shipment consecutively.

ome Ship Track	Add Party			y Shipment Settings 👤 My Pro
Packages item descr Total Goods Value 10	Name	Relationship	*	nipment
Customs Invoice Deta You can provide additional inf invoice. You can also provide	This contact is a business	Select One Importer Payer Exporter Broker Buyer Seller	*	
Create Invoice	Country/ Territory		*	
Invoice Details Invoice Number If you number your invoice My invoice Number	Code Phone Type Office Add Another		* xtension	
Additional Parties Are there other parties involve Yes O No	EORI Number Enter IOSS in Customs Declaration section			
Add Parties			Save	

Shipments to EU & other applicable destinations: In the Shipment Tax ID field, you are urged to enter the relevant Tax ID number (if applicable), depending on the destination countries of your dutiable shipments. For example, enter your IOSS number for dutiable shipments entering the European Union if you have paid your Value Added Tax (VAT) in advance.

1	 As of July 1 2021, all commercial goods imported to the European Union (EU) will be subject to VAT.
	 If the seller of the goods is IOSS registered, the IOSS number must be associated with the shipment.
lax Pa	yment for this Shipment mbers you used to pay taxes for this shipment (for local customs authorities)
Fax nu	
	the applicable tax number

1.4 PACKAGING TYPE

Click on the 'Packaging' column to see the dropdown list of packaging selections

- 3. Document: Common packaging type are either **'Express Envelope'** or **'Standard Flyer'**
- 4. Packages: If you're using your own box, select **'Your Own Package'** on the top of the list
- 5. Fill in the Quantity (per box/packaging) and the Weight of each box
- 6. If you have more than one package that is of different weight/dimension, click on
 Add Another Package

elect F	Packaging								Tips for Weighing and Meas	surin
ackaging Select	g Packaging	* Quantity	Weight	* <u>kg</u>	Length	* _ x	Width * cm ×	Height * <u>cm</u>		
	Your Own Package								🕒 Save 💼	Cop
\$	Box 2 (Shoe Box) 34 X 19 X 11 cm						Total Packages:	1 Total Weight: KG	Add Another Package 🛨	
	Box 3 33.7 X 32.2 X 10 cm								Nev	
	Box 4 33.7 X 32.2 X 18 cm								Nex	ΧĽ
9	Box 5 (Jumbo Small) 34 X 33 X 35 cm									
>	Box 6 41.7 X 35.9 X 36.9 cm									
9	Box 7 48.1 X 40.4 X 38.9 cm									
9	Box 8 (Jumbo Large) 55 X 45 X 41 cm									
	Express Envelope 31.7 X 23.8 X 1 cm									
	Large Flyer 48 X 38 X 1 cm									
	Standard Flyer 40 X 30 X 1 cm									
	Tube (Large) 97.6 X 17.6 X 15.2 cm									

C HELPFUL TIP

DHL defined packaging has fixed dimensions and maximum weight limit. If you're sending more than the defined limit, please select 'Your Own Package' in order to proceed.

DHL's Shipment charges are calculated according to the higher of actual or volumetric weight per piece and any piece may be re-weighed and re-measured by DHL to confirm this calculation.

1.5 PAYMENT OPTIONS

By default, your registered DHL account will appear for transportation charges and the duties and taxes will be under 'Receiver will pay'. You can have more than one account registered in the profile.

If you wish to absorb the duties and taxes charges, please select your account or enter the 3rd party account number that will bear the duties and taxes. Duties and taxes charges are determined by the destination customs authorities. There will be an additional service charge of MYR80.00 per shipment for DTP service.

Duties and Taxes Paid	Absorb destination duties and taxes. Show Less DHL Express can arrange for the shipper or a third party to be billed for any duties and taxes payable at destination, rather than the receiver of the shipment being billed. Charges apply whenever the shipper requests that duties, taxes or other regulatory fees be billed outside of the destination country.	Per Shipment	MYR 80
Additional customs details are need			
Select customs terms of trade View Definitio DAP - Delivered at Place	ns •		
			Next

HELPFUL TIP

Typical errors of the account include: -

The Usage of this Account Requires Approval	Account Restricted
Please check with the eSecure admin/account owner for the approval. Please refresh the page after obtaining the approval notification through email from eSecure for it to be updated.	The account you're using is either under stopped credit status or is inactive, please check with your DHL account manager to reactivate the account.
How will you pay?	How will you pay?
How will you pay for transportation charges? DHL Account Number * The use of this account for this shipment requires approval by account administrator. For an urgent shipment, we have sent you an email with approval instructions. tdre:	What shipper account will be used for this shipment? DHL Account Number Account restricted Tose this account to pay for transportation charges

For transportation charges paid by receiver or 3rd party, please un-tick the checkbox and select **'Alternate DHL Account Number'** to enter the payer DHL account number. The shipper account will be your registered DHL account number.

What shipper account will be used for this shipment?	How will duties and taxes be paid?	
	Receiver will pay	\sim
Your DHL Account	• Receiver will pay	
Use this account to pay for transportation	Untick this to charge to	
charges	alternate DHL account	
How will you pay for transportation charges?		
Alternate DHL Account Number	▼ ✓	
Account Number		
*		
Remember these payment options for the Ship ERC	Maddress Y	
Remember these payment options for the Ship FRC	M address 🔻	
Remember these payment options for the Ship FRC	M address 🔻	
Additional customs details are needed for	this shipment	
Additional customs details are needed for		
Additional customs details are needed for In order to complete this shipment you are re	this shipment	
Additional customs details are needed for In order to complete this shipment you are re Select customs terms of trade View Definitions	this shipment quired to provide the following details for customs.	
Additional customs details are needed for In order to complete this shipment you are re	this shipment quired to provide the following details for customs.	
Additional customs details are needed for In order to complete this shipment you are re Select customs terms of trade View Definitions	this shipment quired to provide the following details for customs.	
Additional customs details are needed for In order to complete this shipment you are re Select customs terms of trade View Definitions	this shipment quired to provide the following details for customs.	
Additional customs details are needed for In order to complete this shipment you are re Select customs terms of trade View Definitions	this shipment quired to provide the following details for customs.	
Additional customs details are needed for In order to complete this shipment you are re Select customs terms of trade View Definitions	this shipment quired to provide the following details for customs.	Next

HELPFUL TIP

The **Customs Terms of Trade** or more commonly known as **Incoterms** are a set of rules that define the responsibilities of sellers and buyers for the delivery of goods under sales contracts for domestic and international trade.

You can click on **'View Definitions'** or click **HERE** for more information on the list of selections.

n order to complete this s	snipment you are	e required to provid	le the following det	alls for customs.	
elect customs terms of trace	View Definitions	•			
DAP - Delivered at Plac	e	• ~			

This does not determine the duties and taxes billing. For duties and taxes billing option, please refer to the previous page.

1.6 DELIVERY OPTIONS

Select your shipment date (in yellow) and the estimated delivery dates will be shown below. Estimated delivery date and time is subjected to customs clearance for parcel shipments.

The product selection varies depending on the destination and limits that you have entered. Normal delivery option is under **'Express Worldwide'.** Time definite service will be incurred a premium when selected.

Price shown is an estimate based on destination, the higher net weight or volumetric weight, the declared value entered, and services opted in the Shipment Details section above.

• Click on 'Details' at the bottom of the price to show breakdown charges.

If you have selected for the transportation charges under an alternate account, there will be no price displayed.

• Click 'Select' to proceed to the next page.

31 Today	November November 2 3 Wednesday Thursda	ay Friday November November November November Solution November November November November N	November More 6 + Sunday	_
Delivery Date	Delivered By	Estimated Price		
November 1 Tuesday	10:30 am	MYR Details 🗸	Select	Get it there faster! With EXPRESS 10:30, you can get your shipment delivered faster.
 EXPRESS 10:30 November 1 Tuesday EXPRESS 12:00 	12:00 pm	MYR Details 🗸	Select	Climate neutral shipping Climate neutral shipping works to offset the emissions emilted during transporting shipments. Learn More
November 1 Tuesday ♥ EXPRESS WORLDWIDE	End of Day	MYR Hetalis ~	Select	
Book Shipment By Octo Latest Courier Pickup 4: Door-to-Door Service Goorseen Climate Neutric Learn More	30 pm	Transportation Charges Duties and Taxes Paid Fuel Surcharge Shipment Protection Emergency Situation Total (VAT Included If applicable)	MYR MYR MYR MYR MYR MYR	

C HELPFUL TIP

If you encounter an error stating **'No delivery options available'** it means that either: -

- a) The origin postcode/city is not offering pickup service
- b) The destination location is not serviceable
- c) The shipment weight has exceeded the maximum limit allowed

1.7 OPTIONAL SERVICES

DHL offers a wide range of Optional Services. In this way, we give you the flexibility to choose the service that best fits your needs when using our express delivery services worldwide.

- Please note that the Optional Services selections varies depending on the destination.
- Additional charges may apply.
- Refer to DHL website for the latest update on the service charges: <u>https://mydhl.express.dhl/my/en/ship/optional-services.html</u>

Optional Services	
☐ ✔ GoGreen Climate Neutral Offset the carbon emissions for my shipment.	Charges Apply MYR
Hold for Collection Hold my shipment at the DHL delivery facility at the destination for consignee collection. DHL will notify the receiver when the shipment is ready to be collected.	Charges Apply MYR
Neutral Delivery Keep the declared value of my shipment confidential. Do not reveal to the receiver.	Charges Apply MYR
Direct Signature DHL will obtain signature from the receiver or a representative at the delivery address. In case no one is at the delivery address, DHL will reattempt delivery. Direct Signature service makes sure your shipments can't be re-routed, dropped in a post box or left with the neighbor.	Charges Apply MYR
	Next

1.8 DIGITAL CUSTOMS INVOICE

This service is only applicable for international parcel shipments. It is also known as Paperless Trade (PLT). With this service, you would no longer require to print the custom paperwork and attached to the physical shipment.

Click on **'Browse for File'** to upload the paperwork (eg: invoice, packing list). Maximum file size is 5MB. Uploaded image clarity depends on scanned file. If you have selected to Create Invoice in the earlier section, you would only see one Browse button.

Digital Customs Invoices is available for many origin and destination countries and the list of participating countries is continuing to grow. If Digital Customs Invoices is not available to the destination country, it will not offer it for selection.

Upload Your Customs Documents	
You can upload and submit your customs invoice or any other customs documents as image them to us electronically.	e files and submit
If you do not upload document images, remember to print and provide your documents with	n your shipment.
Would you like to upload image files?	
✓ Yes	
Upload an image of your customs invoice. Ensure your invoice is signed before uploading Upload Invoice Document	g.
Browse for File File Type Allowed: JPG, JPE, JPEG, GIF, PNG, TIFF, TIF, or PDF Maximum file size: 5 MB	
✓ Upload Other Customs Documents (Optional)	
Upload Other Customs Documents	
Browse for File File Type Allowed: JPG, JPE, JPEG, GIF, PNG, TIFF, TIF, or PDF Maximum file size: 5 MB	
Limit of 5 MB for all files uploaded per shipment	0 Bytes of 5 MB

HELPFUL TIP

If you have more than one file to be uploaded, please tick on "Upload Other Customs Documents (Optional) checkbox. You may select multiple files to be uploaded at a time.

Limit of 5 MB for all files uploaded per shipment.

Digital Customs Invoice Terms and Conditions

1.9 SCHEDULING A PICKUP

You have an option to either to drop off the shipment at the nearest DHL Express Service Points or you can choose to have a courier to come and pickup your shipment.

Please do note that DHL might not be able to attend to the preferred pickup time specifically as courier will be moving around on his planned route in his coverage area.

A. Export Pickup - from/within Malaysia

- Click 'Yes Schedule Pickup'
 - Click 'No' if you have already a pickup scheduled
 - Click 'Drop of at DHL Service Point' if you will be dropping off your shipments.
- Check the pickup date and time slider.
 - The latest time available is the booking cut-off time for your area.
- Check your Pickup Address
 - If it is in a different location, please click 'Edit' below the address to amend
 - Click 'Save' below the address once confirmed.
 - Pickup Address will not be printed on the waybill copy
- Select the location of the pickup and enter a pickup instruction for courier (if any).
- Click **'Next'** once confirmed

Do you want to schedule a courie	r pickup?				
Yes – Schedule Pickup 🖌 No		Drop off at D Point QR code option is a locations.			
I'm sending my shipment on 🕡 October 31 Today	Pic Earliest 10:00 am	kup Window – Whe	en courier may arrive and	d shipment is ready	Latest 4:30 pm
Edit	9:30 am	11:15 am	1:00 pm	2:45 pm	4:30 pm
	The		ast 15 minutes for your F est can be made for pick		
Where should the courier pick up the shipment?			Pickup Ad	dress	
Reception Total Pickup Weight 2 Instructions for the courier Disclaimer and Important Details	•		ESS MY DHL EXPRES ADDRESS LIN ADDRESS LIN KUALA LUMP essmy@dhl.cc +60 3-2241 81	S (M) SDN BHD NE ONE NE TWO UR, K. LUMPUR, 50672 om	
					Next

B. Import Pickup – from other countries/territories

- Click on **'I will propose pickup date and time'** if you'll be arranging the pickup on behalf of the shipper.
 - Please send the pickup confirmation email to the shipper by clicking on 'Send Documents' after shipment completion – refer to <u>Page 22</u> for more details

Remote Booking (import pickup) commitment is to schedule a collection within **24 to 48 business** hours for AP region & within **48 to 72 business hours for US and EU regions** with the exception of delays due to shipment unavailability or any inability to make direct contact with the shipper.

- You may opt for shipper to arrange pickup if shipment is not ready yet.
- Default pickup address is the same as shipper address.
 - If pickup is from a different location, click on 'Edit' at the bottom and click 'Save' once amended.
- Click 'Next' once confirmed.

Shipper will schedule pickup	I will propose pick	up date and time 🛛 🖌	Assign this shipment to shipper to complete	
	DHL will email shipper to co	nfirm date, time and readiness	Assign this Shipment	
Important DHL will email shipper to confirm d Shipper can reschedule or cancel a Please ensure your shipper will have 	a pickup if there is a conflict with			
m sending my shipment on 🚯	Pickup W	indow – When courier may arrive a	and shipment is ready Latest	
October 31	10:00 am		4:30 pm	
Today Edit	9:30 am 12:15	pm 3:15 pm	6:00 pm 9:00 pm	
		e allow at least 120 minutes for you time a request can be made for pi		
ere should the courier pick up the shipment?		Pickup A	Address	
eception	•	Person Nan	ne	
uctions for the courier		Company N Address Lin		
	z	Address Lin SINGAPOR	ne Two RE, 680008 er@email.com	

1.10 RETURN LABEL

- This is typically meant for return delivery shipment (2-way).
- If you're only sending a 1-way shipment, please click 'No' to proceed.

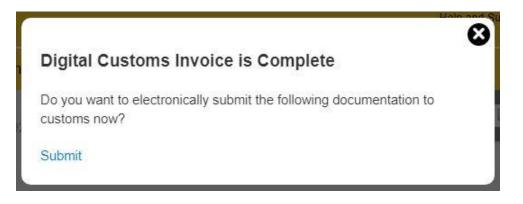
Do you need a return label?		
Label is valid for 3 Months Yes – Create Label	No	
		Next

1.11 SHIPMENT COST SUMMARY

- Shipment cost summary is the estimated total breakdown charges for your shipment.
 - Amount will only be shown for transportation charged to shipper account
- If you need to amend any details, click **'Edit'** on the fields above.
- Once details are confirmed, click **'Accept and Continue'** to proceed.
 - If you need to amend any details after confirmation, please create a new waybill.

Shipment Cost Summary			
EXPRESS WORLDWIDE	Transportation Charges	MYR	
Tue, 1 Nov, 2022 - End of Day	Fuel Surcharge	MYR	
Volumetric Weight () 2.17 kg Total Weight 2 kg	Emergency Situation	MYR	
Chargeable Weight 2.5 kg	Total	MYR	
Terms and Conditions			
By clicking on Accept and Continue I am agree	ng to Terms and Conditions, and declare that this sl	hipment does not include a	any Prohibited Items .
			Accept and Continue

• If you have opted for Digital Customs Invoice service, please click '**Submit**' for the files to be uploaded.



2.0 WAYBILL PRINTING

The shipper is required to print the shipping label (waybill) as it contains all the information DHL needs to know to keep your package moving through the network to its ultimate destination. Along with a shipping label (waybill), shipments may also need other documents such as a customs invoice or destination specific documents to accompany the shipment.

- Select the paperwork that you want to print and click 'Print Selected Documents'
- Documents:
 - You will only need to print out one set of the Transport Label that contains 3 barcodes
- Packages:
 - You will need to print out one set of the Transport Label that contains 3 barcodes
 - If you have opted for digital customs invoice, the documentation has been uploaded to DHL's server and do not need to be printed.
 - If digital customs invoice wasn't selected or unavailable, please print out the Waybill Doc that contains 1 barcode and 2 copies of invoice to pass to the courier during pickup.

DHL Express	Help and Support Find a location Q English
Home Ship Track Manage Shipments	View/Pay Bill My Shipment Settings 👤 My Profile
Create Shipment O Pay O Print Print and You're Done!	
<text><complex-block><complex-block><complex-block></complex-block></complex-block></complex-block></text>	Your Tracking Number Piece # 1: JD Pickup Confirmation Number CBJ221031 Pickup Details Mon, Oct 31, 2022 Between 4:15 pm and 4:30 pm

C HELPFUL TIP

DO NOT print from the image as it is only a preview.

Preview image will contain the wording of "DO NOT PRINT - SAMPLE ONLY" and is not valid for shipping.

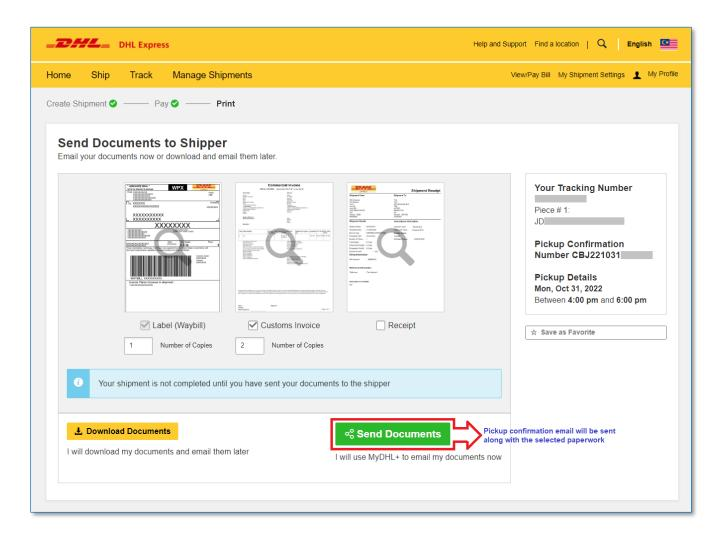
2.1 REPRINT / DOWNLOAD

- After waybill is printed, shipment data will be manifested.
- You will see the Shipment Confirmation page below.
- If you need to reprint or download, click on the options on the bottom left.
- Shipment is completed once the paperwork is printed. You may either logout or create another shipment if any.

DHL Express	Help a	nd Support Find a location 🔍 English 🧧
me Ship Track Manage Shipments		View/Pay Bill My Shipment Settings 👤 My Pr
eate Shipment 🥑 —— Pay 🔮 —— Print 🤡		
Shipment Confirmation		
Your shipment has been successfully created an <u>View Digital Customs Invoice</u>	d your customs invoice has been transmitted digitally to customs.	Your Tracking Number
Important Ensure your packages are packed and labeled corr If this is your last shipment of the day, remember to 	Pickup Confirmation Number CBJ221031 Pickup Details Mon, Oct 31, 2022 Between 4:15 pm and 4:30 pm View all scheduled pickups	
Want Status Notifications?	∝° Want to Share?	☆ Save as Favorite
Set up email or text notifications for this shipment's progress - for you or others!	Select shipment details you want to email to others. Tracking Number Label (Waybill) Pickup Confirmation Number Shipment Receipt	Reprint Documents Download Documents
Get and Send Notifications	Shipment Details Customs Invoice	Create Return Label
	Share	Create Another Shipment
Save Shipment Defaults Save these defaults to use for future shipments. EXPRESS WORLDWIDE PACKAGE		

2.2 SEND PAPERWORK (IMPORT SHIPMENTS)

- Click on 'Send Documents' to send the paperwork and pickup confirmation to your shipper.
- The air waybill and customs invoice (if any) have to be printed for collection.

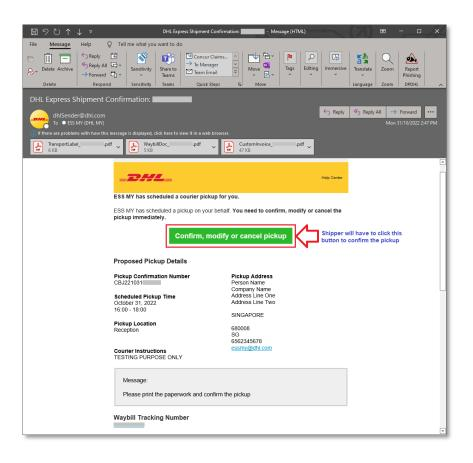


- Check the recipient email address and enter your message to the shipper then click 'Send'
- Shipper would then receive an email with the paperwork.
- You will be redirected to page **'Shipment Confirmation'** after sending the waybill to the shipper or after clicking **'Complete Shipment'**.

			Help and Support Find a log
			<u>^</u>
To essmy@dhl.com			~
essiny@dni.com			
From			
noreply@dhl.com			
Subject			
DHL Express Shipme	ent Confirmation		×
Email import shipment det	ails in the following language		
English	▼	~	
Message	erwork and confirm the pickup		~
i lease print the pape	s work and commit ne pickup		
Attachments			
Attachments			
	* ARCHINE DOC * WPX	Convercial Invoice	
	The XXXXXXXXXXXXXXXXXXXXXXXXXXXXXXXXXXXX	The second secon	
		texters. In the second	
	And	Kanger In Ministry of America Statements Statements Statement T W Statements Kanger	
		Very and the second sec	
	Werld, EDGEDGOGG		
3	License Plates of pages in shipment : - seconseconseconseconseconseconseconsecon		
		Nex Nation Next Next Nation	
9	Label (Waybill)	Customs Invoice	
			Send
l			

• Shipper will receive an email below once the send button is clicked. Shipper will have to confirm the pickup or modify/cancel if there are any changes.

MyDHL+ Reference Guide: Shipment Creation



DHL Express (Malaysia) Sdn Bhd

Level 27, Menara TM Off Jalan Pantai Baharu 50672 Kuala Lumpur Malaysia